





Short description

Exhaust air heat pump, for low-energy houses with a living space up to approx. 130 $\ensuremath{\mathsf{m}}^2$

Application examples

3-litre house, Apartment

Air flow volume	50 m³/h / 200 m³/h
Minimum air flow volume	125 m³/h
Maximum pressing	270 Pa
Power module rated voltage	400 V
Control unit rated voltage	230 V
Maximum power consumption	8.600 W
Power consumption of fan	50 W
I _{max}	17,5 A
WP starting current	10 A
Degree of protection	IP 20
Electrical reheating and compressor fuse protection	20gl A
Transformer and control fuse protection	16gl A
Housing material	Sheet steel, galvanised
Colour	Silver grey
Weight (empty)	187 kg
Weight (filled)	490 kg
Weight including packaging	214 kg
Storage tank size	303
Ventilation ducts connection diameter	160 mm
Heating connection diameter	22 mm (outside)
Hot water connection diameter	22 mm (outside)
Circulation connection diameter	1/2 (outside)
Connection diameter of condensation drain	12 (hose)
Width	702 mm
Height	1.990 mm
Depth	780 mm
Width with packaging	770 mm
Height with packaging	2.100 mm
Depth with packaging	800 mm

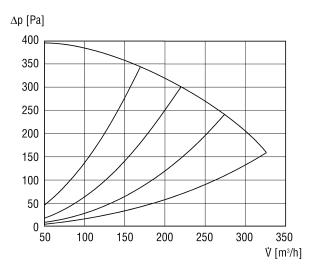
PRODUCTDATA SHEET

AWP 150



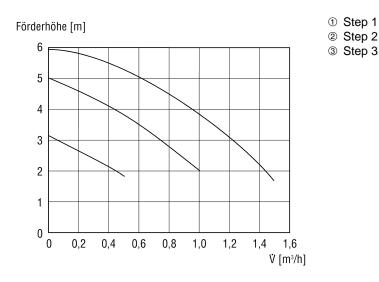
Heater power rating (electr. hot water re-heating)	1.500 W
Heater power rating (heat pump)	1.500 W
Temperature distribution with only WP operation	3К
Minimum heating volume flow	400 l/h
WP working index, in accordance with EN 255, Part 3 (COP(1))	4,1
WP power index, in accordance with EN 225, Part 2 (COP)	4
Heat pump	Air/water
WP heating power and electrical reheating	8.100 W
Coolant	R 134 a
Capacity (coolant)	1.000 g
Hot water heat-up time from 15°C to 55°C with WP	10,1 h
Available pressure difference at the circulation pump, at speed level	0,02 MPa / 0,04 MPa / 0,05 MPa
1	
Permitted cooling circuit operating pressure	2,34 MPa
Permitted heating circuit operating pressure	0,3 MPa
Permitted hot water operating pressure	0,6 MPa
Exhaust air lower application limit	15 °C
Storage tank size	303
Packing unit	1 piece
Range	κ
GTIN (EAN)	4012799950523

Characteristic curve Fan characteristic curve at maximum speed

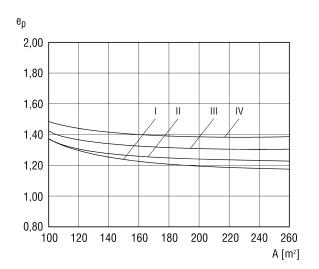


AWP 150

Characteristic curve Heating characteristic curve



Characteristic curve



 $\begin{array}{l} {\sf I} - {\sf Q}_{\sf h} = 30 \; {\sf kWh}/({\sf m}^2{\sf a}) \\ {\sf II} - {\sf Q}_{\sf h} = 40 \; {\sf kWh}/({\sf m}^2{\sf a}) \\ {\sf III} - {\sf Q}_{\sf h} = 50 \; {\sf kWh}/({\sf m}^2{\sf a}) \\ {\sf IV} - {\sf Q}_{\sf h} = 60 \; {\sf kWh}/({\sf m}^2{\sf a}) \end{array}$

Heating system

Transfer: 2 K radiant panel heating with individual room control

Storage: no storage

Distribution: heated, interior, $35^{\circ}C / 28^{\circ}C$, controlled pump

Generation: Exhaust air - water heat pump

Heated drinking water

Storage: Indirectly heated storage tank within thermal sleeve

Distribution: Central within the building, without circulation, horizontal distribution within the thermal sleeve

Generation: Drinking water heating pump, exhaust air drinking water and direct, electrical and solar panels Taken into account: 12.5 kWh/(m²a)

Ventilation

Transfer: Ventilation system with an exhaust air temperature of less than 20°C

Distribution: Exhaust air system with supply air elements, DC fans

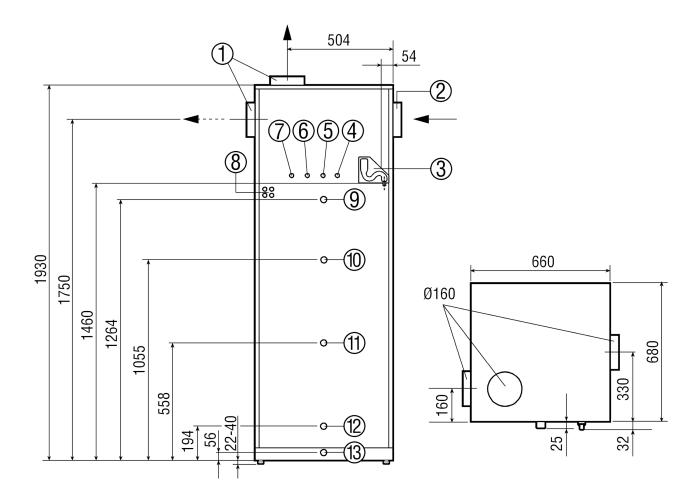
Generation: -



AWP 150

Dimensioned drawing [mm]





- ① Outgoing air (can be mounted if desired)
- ② Exhaust air
- ③ Condensation drain
- $\circledast\,$ Filling and drainage cock for heater
- (5) Heater return flow, heating circuit 1
- [®] Heater forward flow
- $\ensuremath{\textcircled{}}$ Heater return flow, heating circuit 2
- ⑧ Feed-throughs for electric cables
- 9 Hot water
- ① Circulation
- 1 Solar heat exchanger, forward flow
- ② Solar heat exchanger, return flow
- 13 Cold water