ER 60 E





Short description

Fan insert with cover and filter for installation in ER-UP/GH recessed-mounted housing, air volume 61 m³/h

Application examples

Bathroom, Kitchen, Multiple family unit, Day room, Dining room

Article number 0084.0371

Technical data

	l a				
Model	Standard model				
Air flow volume	61 m³/h				
Rotating speed	1.250 1/min				
Air direction	Air extraction				
Speed controllable	_				
Type of voltage	Alternating current				
Rated voltage	230 V				
Frequency	50 Hz				
Power consumption	21 W				
I _{max}	0,17 A				
Degree of protection	IP X5				
Mains cable	3 x 1,5 mm ²				
Installation site	Wall / Ceiling				
Type of installation	Recessed-mounted				
System type	Decentralised				
Material	Synthetic material				
Colour	Traffic white, similar to RAL 9016				
Filter class	ISO Coarse 30 % (G2)				
Air outlet direction	at rear				
Airstream temperature at I _{Max}	40 °C				
Sound pressure level	40 dB(A) (Specifications in accordance with DIN 18017-3 at an				
	equivalent absorption area A _L = 10 m.²)				
Packing unit	1 piece				
GTIN (EAN)	4012799843719				

ER 60 E

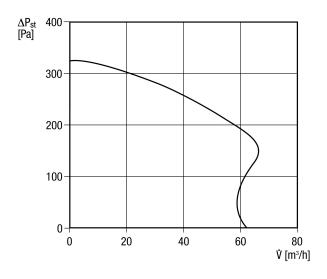


Sound power level in octave range

	63 Hz	125 Hz	250 Hz	500 Hz	1 kHz	2 kHz	4 kHz	8 kHz	Total	
L _{WA7} , high	_	_	-	-	_	-	-	-	43	
(dB(A))										

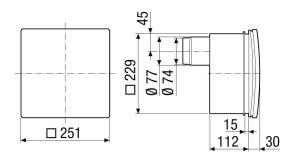
L_{WA7}= housing and free inlet sound power level in dB.

Characteristic curve



Dimensioned drawing [mm]

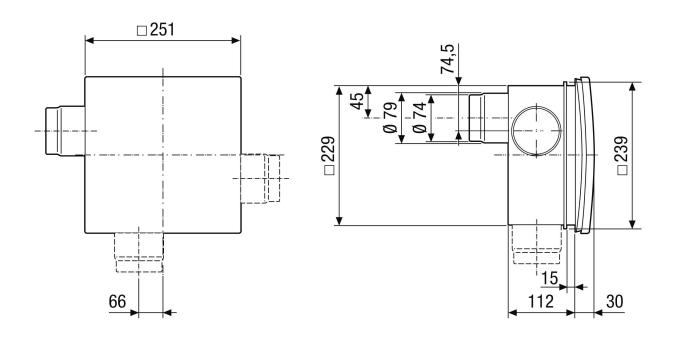
Fan insert ER ... E with ER-UP/GH recess-mounted housing



ER 60 E



Dimensioned drawing [mm]



Fan insert ER ... E with ER-UP/GH recess-mounted housing and second room connection