KWH 12 L





Short description

Combi-wall connections, DN 125, outside air left-handed

Application examples

Single-family house, Multiple family unit, New build, Redevelopment

Article number 0152.0059

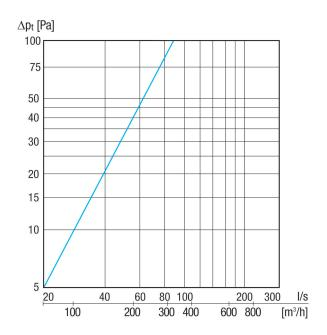
Technical data

Model	Connections on the left
Air direction	Ventilation and air extraction
Installation site	Outside wall
Material	Stainless steel (V2A)
Weight	1,5 kg
Weight including packaging	1,77 kg
Nominal size	125 mm
Width	355 mm
Height	204 mm
Depth	88 mm
Width with packaging	395 mm
Height with packaging	265 mm
Depth with packaging	200 mm
Packing unit	1 piece
Range	К
GTIN (EAN)	4012799520597

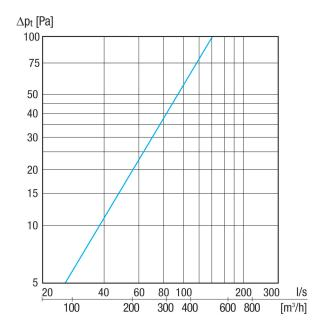
KWH 12 L



Characteristic curve Outside air



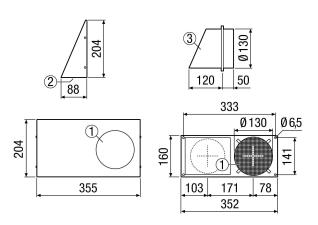
Characteristic curve Outgoing air



KWH 12 L



Dimensioned drawing [mm]



- ① Outgoing air② Outside air
- ③ Inclined connections