WS 470 B





Short description

Centralised, highly-efficient ventilation units with EC fans and constant volumetric flow regulation, including bypass and cross-counterflow exchanger, supply and exhaust air on left, air volume 80 - 470 m³/h, connection diameter 4 x DN 160, 4 SVR 160 plug connectors or 90° B90-160 elbow needed to connect folded spiral-seams ducts (order as accessories), including RLS 1 WR control unit, including integrated web server and MAICO app (air@home) for mobile unit control, live reports via web tool, DIBT approval and passive house certificate, KNX and EnOcean connection possible

Application examples

Low-energy house, Living room

Article number

0095.0229

Technical data

| Air flow volume | 80 m³/h - 470 m³/h | | | | |
|--|---|--|--|--|--|
| SEC average | -39,5 kWh/(m²*a) | | | | |
| Energy efficiency class | A | | | | |
| Type of voltage | Alternating current | | | | |
| Rated voltage | 230 V | | | | |
| Frequency | 50 Hz/60 Hz | | | | |
| Power consumption in accordance with DIN EN 13141-7 (A7) | 87 W | | | | |
| Stand-by power consumption | <1 W | | | | |
| I _{max} | 2 A | | | | |
| Degree of protection | IP 40 | | | | |
| DIBT approval | yes | | | | |
| PHI certification | yes | | | | |
| SPI value | 0,28 Wh/m³ | | | | |
| Installation site | floor / wall | | | | |
| System type | Centralised | | | | |
| Housing material | Galvanised sheet steel, powder coated | | | | |
| Heat exchanger material | Synthetic material | | | | |
| Inner coating material | Plastic EPP | | | | |
| Colour | Traffic white (RAL 9016) | | | | |
| Weight | 67,61 kg | | | | |
| Weight including packaging | 79,77 kg | | | | |
| Filter class | ISO Coarse 85 % (G4) / ISO ePM1 80 % (F7) | | | | |
| Connection diameter | 160 mm | | | | |
| Connection diameter of condensation drain | 1 1/2" (screen valve) | | | | |
| Width | 841 mm | | | | |
| Height | 857 mm | | | | |
| Depth | 598 mm | | | | |
| Width with packaging | 900 mm | | | | |
| Height with packaging | 1.120 mm | | | | |

M

WS 470 B

| Depth with packaging | 650 mm |
|---|---|
| Airstream temperature at I _{Max} | -20 °C up to 40 °C |
| Max. degree of heat provision in accordance with DIN EN 13141-7 | 96 % |
| (A7) | |
| Heat exchanger construction type | Cross-counterflow |
| Position – exhaust air | left |
| Bypass | yes |
| Frost protection | No |
| Enthalpy heat exchanger | No |
| Antifreeze circuit | yes |
| Summer circuit | ECO exhaust air / ECO supply air |
| Filter monitoring | with time control |
| Humidity control | integrated |
| CO ₂ regulation | SKD |
| Air quality control (optional) | EAQ 10/3 |
| KNX connection (optional) | K-SM |
| MODBUS interface | integrated |
| Control unit included in scope of delivery. | RLS 1 WR, App |
| Control unit (optional) | RLS T2 WS, RLS G1 WS |
| EnOcean wireless integration (optional) | E-SM |
| Mobile control | yes |
| Housing emission sound pressure level | 42 dB(A) (Spacing 1m, sound absorption 10 m²) |
| Packing unit | 1 piece |
| Range | К |
| GTIN (EAN) | 4012799952299 |

Sound power level in octave range

| | 63 Hz | 125 Hz | 250 Hz | 500 Hz | 1 kHz | 2 kHz | 4 kHz | 8 kHz | Total |
|--------------------------|-------|--------|--------|--------|-------|-------|-------|-------|-------|
| L _{WA2} (dB(A)) | 30 | 38 | 43 | 46 | 46 | 38 | 27 | 20 | 50 |
| L _{WA5} (dB(A)) | 43 | 44 | 41 | 41 | 45 | 37 | 28 | 14 | 50 |
| L _{WA6} (dB(A)) | 50 | 55 | 56 | 55 | 55 | 41 | 36 | 35 | 62 |

 L_{WA2} = housing sound power level in dB.

L_{WA5}= free inlet sound power level in dB.

 L_{WA6} = free outlet sound power level in dB.

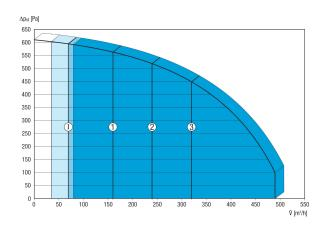
 L_{WA5} , L_{WA6} = sound power level emitted to the free surroundings. Measured at a subsequent operating point on the connections facing the room. L_{WA5} Exhaust air connections, L_{WA6} Supply air connections.

Operating point: Reference volumetric flow 340 m³/h and external pressure 50 Pa

WS 470 B



Characteristic curve



The figures shown indicate the preset ventilation levels ("factory settings").

- 1 = 160 m³/h, reduced ventilation (RV)
- 2 = 240 m³/h, nominal ventilation (NV)
- 3 = 320 m³/h, intensive ventilation (IV)

 $I = Interval \ or "humidity protection operation" depending on RV$

Individual settings available:

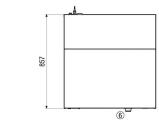
 $RV = 80 \text{ m}^3/\text{h} - 470 \text{ m}^3/\text{h}$


 $NV = 80 \text{ m}^3/\text{h} - 470 \text{ m}^3/\text{h}$

 $IV = 80 \text{ m}^3/\text{h} - 470 \text{ m}^3/\text{h}$

Essential condition: RV < NV < IV!

Dimensioned drawing [mm]





- ① DN 160 supply air
- ② DN 160 exhaust air
- 3 DN 160 outside air
- 4 DN 160 outgoing air
- ⑤ Unit switches / electric connections
- **©** Condensation drain
- ⑦ for DN 160 plug connector

