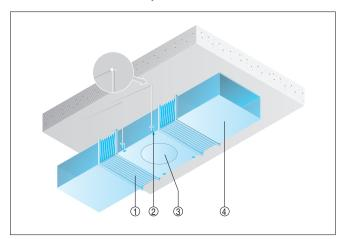
INSTALLATION INSTRUCTIONS



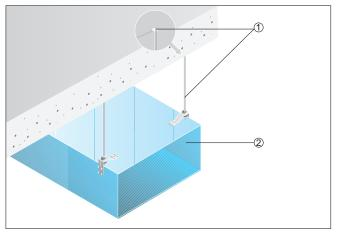
DPK 25/4 Ex

Installation in ventilation ducts

DPK-Ex within a channel system.



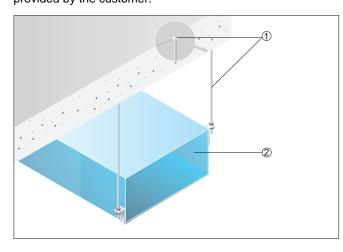
- ① ELP-Ex flexible coupling
- ② Mounting component, to be supplied by the customer
- ③ DPK-Ex fan
- ④ Ventilation channel, to be supplied by the customer



- ① Mounting components and material, to be supplied by the customer
- ② Ventilation channel, to be supplied by the customer

Installation example

Rectangular ventilation channel with mounting components for ceiling assembly. Mounting components and material must be provided by the customer.



INSTALLATION INSTRUCTIONS



- Mounting components and material, to be supplied by the customer
- $\ensuremath{\textcircled{}}$ $\ensuremath{\textcircled{}}$ Ventilation channel, to be supplied by the customer

