# **PLANNING INSTRUCTIONS**

# ER-AK



### Layout example for decentralised air extraction in accordance with DIN 18017-3

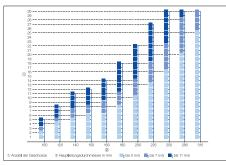
#### Assumption:

- Fans with 60 m<sup>3</sup>/h in the connecting duct.
- 2 fans per complete floor.
- Building with 11 floors.

#### **Procedure:**

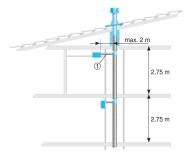
On the diagram (for 2 fans per floor each with 60 m<sup>3</sup>/h), read the "11 floors" Y-axis - the associated main duct must have a diameter of 225 mm.

### ER 60, one unit per complete floor\*



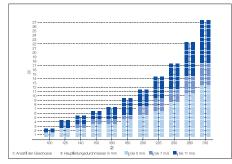
① Number of floors

② Main duct diameter in mm



① a maximum of 2 elbows

### ER 60, two units per complete floor\*



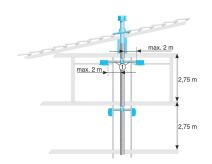
① Number of floors

② Main duct diameter in mm

# **PLANNING INSTRUCTIONS**

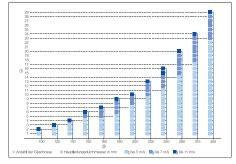
# ER-AK





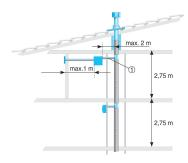
① a maximum of 2 elbows

## ER 100, one unit per complete floor\*



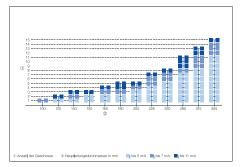
① Number of floors

② Main duct diameter in mm



① a maximum of 2 elbows

## ER 100, two units per complete floor\*



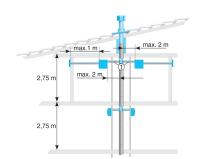
① Number of floors

② Main duct diameter in mm

## **PLANNING INSTRUCTIONS**

# ER-AK





① a maximum of 2 elbows

\*Configuration with a coincidence factor of 100 %.

#### Please note:

- The selection diagrams above do not apply to the Centro centralised ventilation system. Please note separate planning instructions.
- In the event of more stringent acoustic requirements, note flow velocities.