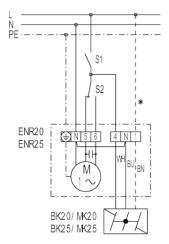
BK 31

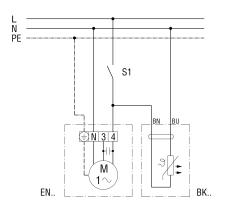


ENR 20, ENR 25, ENR 31 with on/off switch and three-position switch



S1 - On / Off S2 - Switching between air extraction and ventilation Terminal 5 - Air extraction Terminal 6 - Ventilation * - duct only for MK... shutter

BK with EN... wall fan, without speed control



S1 fan On/Off, to be supplied by the customer

WIRING DIAGRAM

BK 31



PE FS6 FS7 ENR20 ENR25 BK20/ MK20 BK25/ MK25

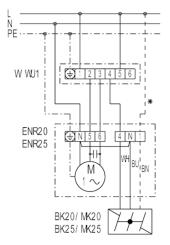
BK with EN... wall fan, without speed control

S1 fan On/Off, to be supplied by the customer

BK 31

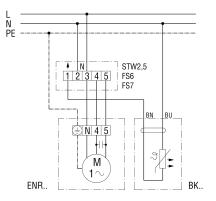


ENR 20, ENR 25, ENR 31 with W 1, WU 1 reversing switch



W 1 - Reversing switch (air extraction or ventilation), surface-mounted WU 1 - Reversing switch (air extraction or ventilation), recessed-mounted * - duct only for MK... shutter

BK with ENR... fan and STW 2,5 speed controller for surface installation



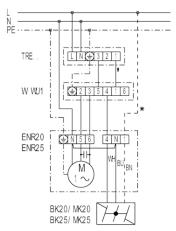
FS6 - Step switch: 2 speeds, ventilation / air extraction (FS 6 cannot be used for ENR 31) FS7 - Step switch: Ventilation / air extraction

WIRING DIAGRAM

BK 31



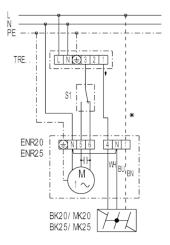
BK with ENR... fan and STW 2,5 speed controller for surface installation



FS6 - Step switch: 2 speeds, ventilation / air extraction (FS 6 cannot be used for ENR 31)

FS7 - Step switch: Ventilation / air extraction

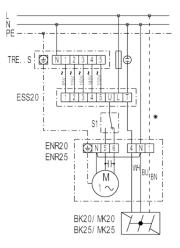
ENR 20, ENR 25, ENR 31 with TRE 5-step transformer and three-position switch



TRE - 5-step transformer (on/off, 5-speed) S1 - Reversing switch (air extraction or ventilation) * - duct only for MK... shutter BK 31



ENR 20, ENR 25, ENR 31 with TRE..S 5-step transformer and ESS 20 5-step switch.



TRE - 5-step transformer, control cabinet installation ESS 20 - 5-step switch (on/off, 5-speed) S1 - Reversing switch (air extraction or ventilation) * - duct only for MK... shutter