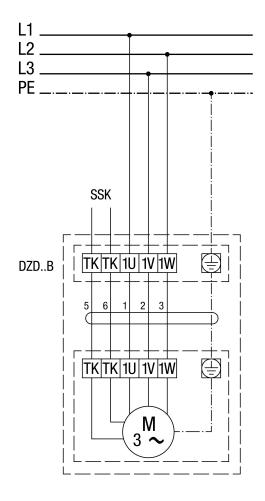
WIRING DIAGRAM

DZD 40/4 B



DZD ...B left-hand operation (air extraction) = standard



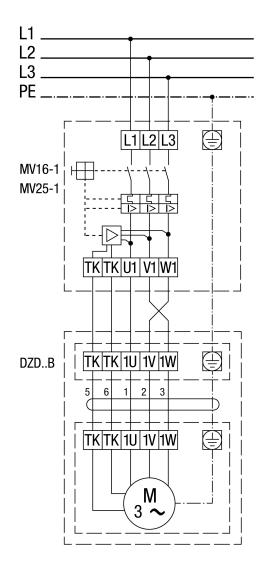
1 speed SSK - control circuit For right-hand operation, swap 2 phases on fan connection.

WIRING DIAGRAM

DZD 40/4 B



DZD .. B with MV 16-1/MV 25-1 motor protection switch



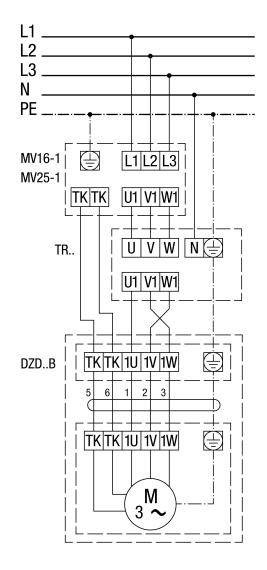
Left-hand operation (air extraction) = standard For right-hand operation, swap 2 phases on fan connection.

WIRING DIAGRAM

DZD 40/4 B



DZD ...B with TR.. 5-step transformer and MV 16-1/MV 25-1 motor protection switch



Left-hand operation (air extraction) = standard For right-hand operation, swap 2 phases on fan connection.