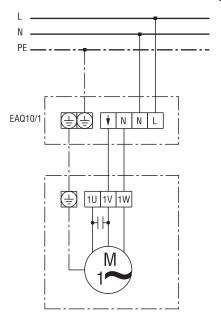
WIRING DIAGRAM

EAQ 10/1

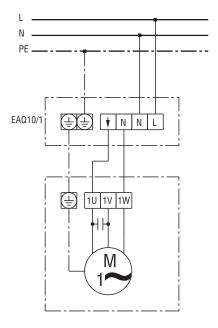


EAQ 10/1 combined with capacitor motor



M1 fan - (right-hand operation)

EAQ 10/1 combined with capacitor motor



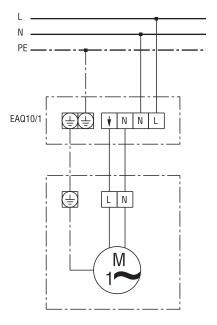
M1 fan - (left-hand operation)

WIRING DIAGRAM

EAQ 10/1



EAQ 10/1 combined with shaded-pole motor



M1 - fan