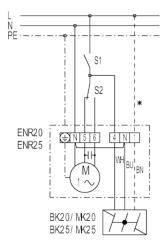
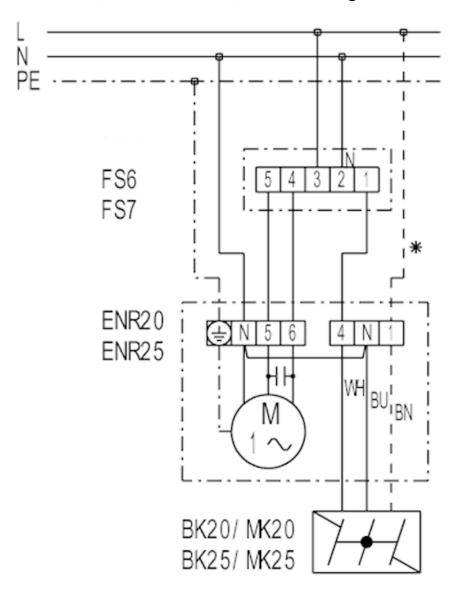


ENR 20, ENR 25, ENR 31 with on/off switch and three-position switch



S1 - On / Off S2 - Switching between air extraction and ventilation Terminal 5 - Air extraction Terminal 6 - Ventilation * - duct only for MK... shutter



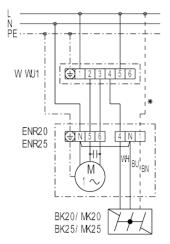


ENR 20, ENR 25, ENR 31 with FS 6, FS 7 reversing switch

FS 6 - Step switch for (2-speed, air extraction or ventilation) FS 7 - Reversing switch (air extraction or ventilation) * - duct only for MK... shutter

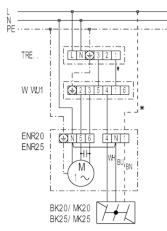


ENR 20, ENR 25, ENR 31 with W 1, WU 1 reversing switch



W 1 - Reversing switch (air extraction or ventilation), surface-mounted WU 1 - Reversing switch (air extraction or ventilation), recessed-mounted * - duct only for MK... shutter

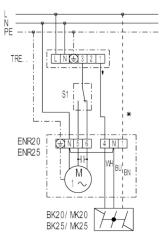
ENR 20, ENR 25, ENR 31 with TRE 5-step switch and W 1, WU 1 reversing switch



TRE - 5-step transformer (on/off, 5-speed) W 1 - Reversing switch (air extraction or ventilation), surface-mounted WU 1 - Reversing switch (air extraction or ventilation), recessed-mounted * - duct only for MK... shutter

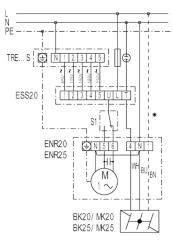


ENR 20, ENR 25, ENR 31 with TRE 5-step transformer and three-position switch



TRE - 5-step transformer (on/off, 5-speed) S1 - Reversing switch (air extraction or ventilation) * - duct only for MK... shutter

ENR 20, ENR 25, ENR 31 with TRE..S 5-step transformer and ESS 20 5-step switch.



TRE - 5-step transformer, control cabinet installation ESS 20 - 5-step switch (on/off, 5-speed) S1 - Reversing switch (air extraction or ventilation) * - duct only for MK... shutter