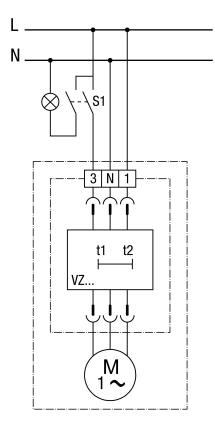
ER-APB 100 VZ



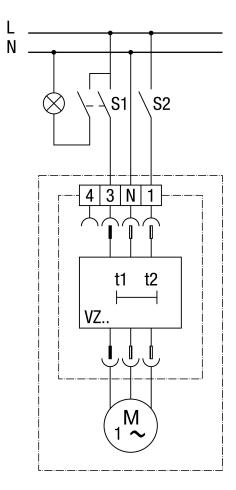


S1 on (after approx. 50 s) S1 off (overrun time 6 min.) Using a 1-pin switch can cause reverse polarity voltages. Combination with an X2 capacitor necessary!

ER-APB 100 VZ

Switching option 1



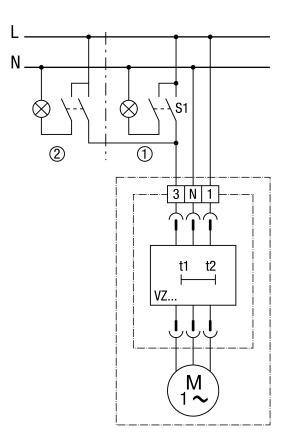


S1 and S2 on (after aprox. 50 s) S1 off (overrun time 6 min.) In addition, the fan can be switched off with switch S2 independent of the room lighting. Using a 1-pin switch can cause reverse polarity voltages. Combination with an X2 capacitor necessary!

WIRING DIAGRAM

ER-APB 100 VZ

Switching option 2



S1 or S2 on (after aprox. 50 s)
S1 off (overrun time 6 min.)
The fan has an overrun time of approximately 6 minutes after switching off with the last switch to have been used.
① Main room
② Second room
Using a 1-pin switch can cause reverse polarity voltages. Combination with an X2 capacitor necessary!

