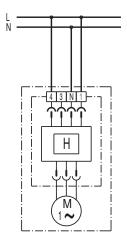
ER-AP 60 H



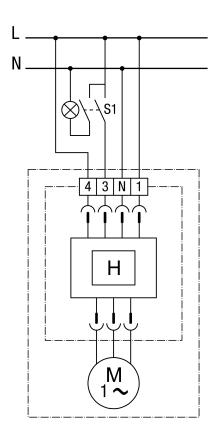


The fan always runs at the base load. If the humidity is higher than the switch-on humidity, the fan will automatically switch to full load.

ER-AP 60 H



Switching option 1



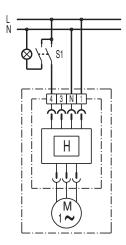
Fan always runs at base load. If humidity is higher than the switch-on humidity, the fan will automatically switch to full load. Additionally, it is possible to manually switch to full load with S1 switch.

Using a 1-pin switch can cause reverse polarity voltages. Combination with an X2 capacitor necessary!

ER-AP 60 H



Switching option 2

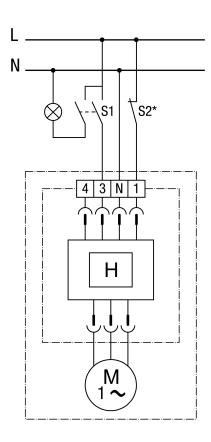


The fan is switched manually to base load with switch S1. If humidity is higher than the switch-on humidity, the fan will automatically switch to full load.

ER-AP 60 H



Switching option 3



The fan is manually switched on and off with switch S1. The fan always overruns until the air humidity in the room has fallen below the switch-off humidity level.