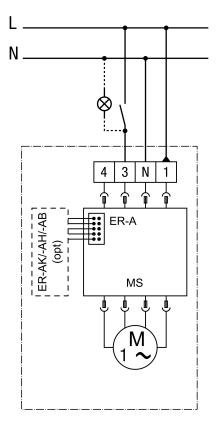
ER-RPK



Connection variant 1, full load for ER-A, ER-AK, ER-AH, ER-AB

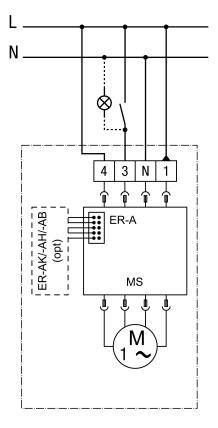


opt - optional MS - motor control Full load can be switched, no base load operation Connection is made in the housing

ER-RPK



Connection variant 2, base load/full load for ER-A, ER-AK, ER-AH, ER-AB

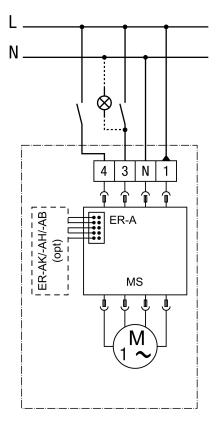


opt - optional MS - motor control Full load can be switched with permanent base load Connection is made in the housing

ER-RPK



Connection variant 3, base load/full load for ER-A, ER-AK, ER-AH, ER-AB

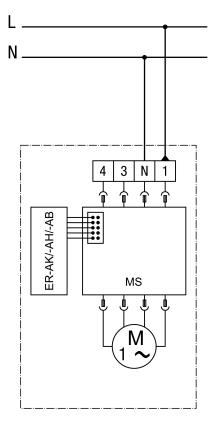


opt - optional MS - motor control Base and full load can be switched Connection is made in the housing

ER-RPK



Connection variant for interval, humidity, movement for ER-AK, ER-AH, ER-AB



MS - motor control Connection is made in the housing