ERR 31/1 S



N PE US 16 T A2 K1 A1 К1 1 N A 7 ST.. STU.. STS.. ETL 16P D**TL** 16P MM 1 2 3 4 5 6 7 8 9 10 Ν £, LW9 FL 30P S LNG <u> LIN</u>€ ERH... **九**F1 М JI 12 ERR../1 Abluft ERR../1 Zuluft

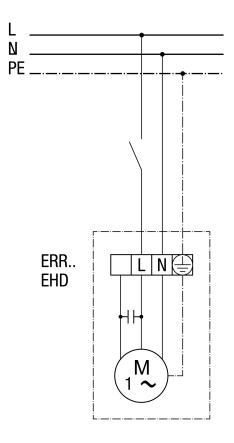
ERH... electric air heater with LW 9 air flow monitor and ST speed controller

K1 - heating release (US16T)
ERR .. / 1 - centrifugal fan
LW 9 - air flow monitor
ETL 16 P - electronic temperature controller
DTL 16 P - electronic temperature controller
FL 30P channel sensor
ST.. STU.., STS.. speed controller
ERH - electric air heater
F1 - temperature limiter
F2 - safety temperature limiter
N - night reduction
① Only with DTL 16 P

ERR 31/1 S

Centrifugal fan

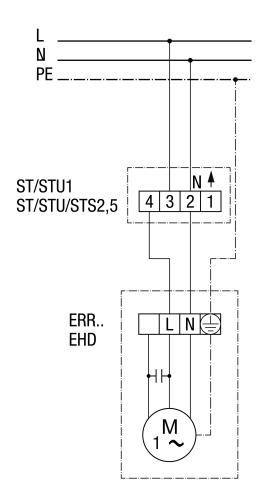








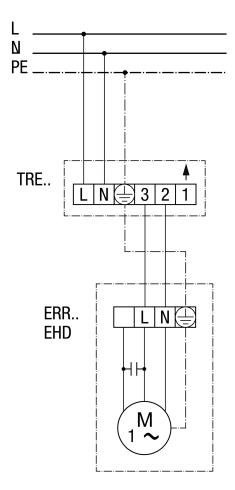
Centrifugal fan with ST/STU/STS speed controller





Centrifugal fan with TRE 5-step transformer

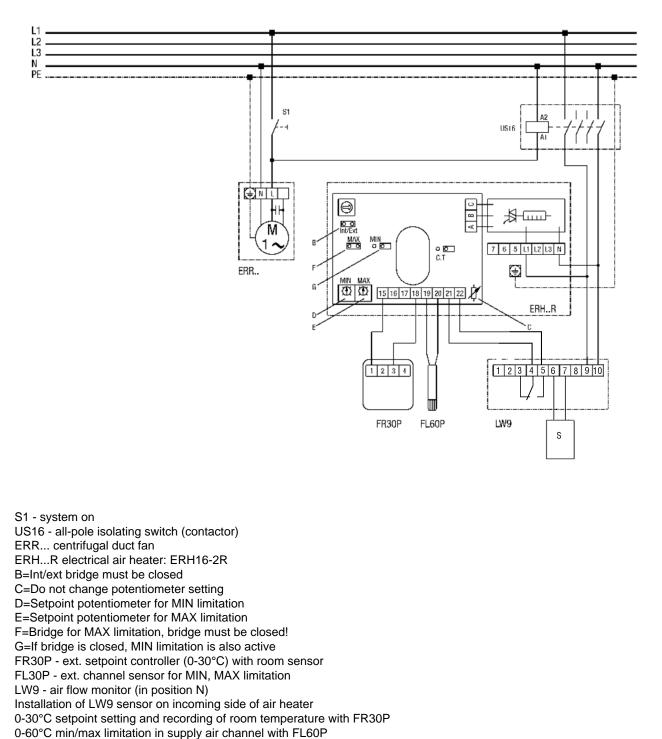




ERR 31/1 S



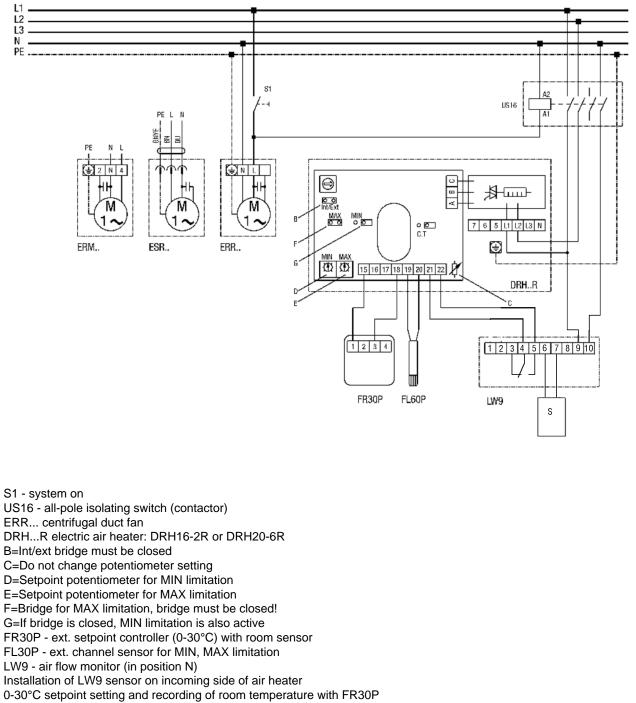
Duct fan with ERH 16-2 R electric air heater



ERR 31/1 S



Duct fan with electric air heater DRH 16-5R and DRH 20-6R

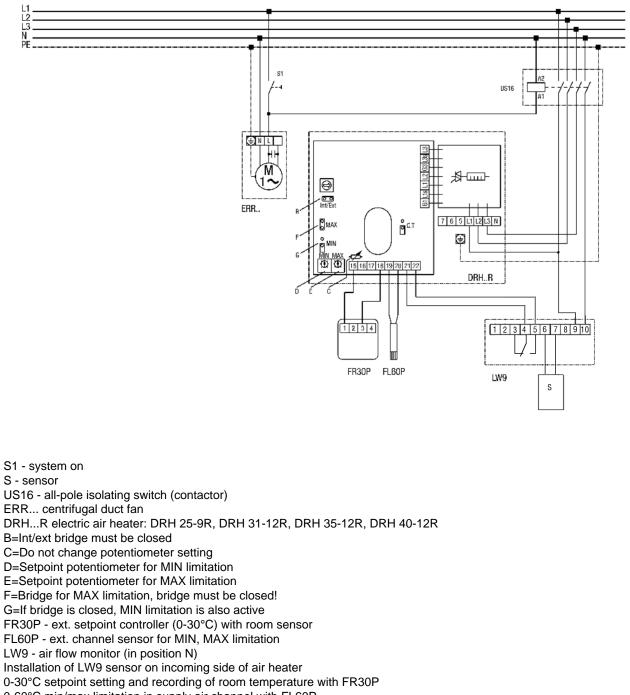


0-60°C min/max limitation in supply air channel with FL60P

ERR 31/1 S



Duct fan with DRH 25-9R, DRH 31-12R, DRH 35-12R and DRH 40-12R electric air heaters



0-60°C min/max limitation in supply air channel with FL60P